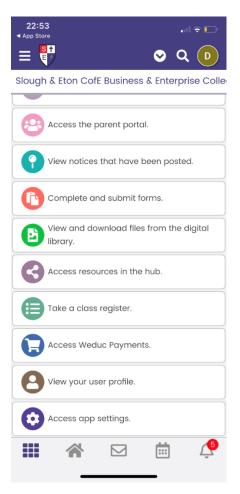
How to make Payments from sQuid

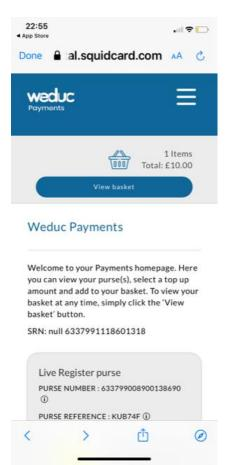
- Logon to your Weduc App
- From the Menu Select Access to Payments



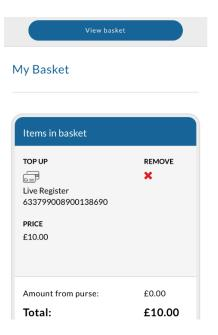
- This will then take you to your son/daughter's name
- Click on their name
- This will then redirect your APP to the sQuid portal

22:55 App Store	
■ portal.squidcard.com	
Live Register purse	
PURSE NUMBER : 633	799008900138690
PURSE REFERENCE : KUB74F ①	
Catering	BALANCE: - £2.00 TO COLLECT: £0.00
TOP UP:	0
IOF OF.	
£10.00	~
Add to basket	
View transactions	
Weduc Payments PURSE NUMBER : 633	

• Select the amount you want to Top-up the account by selecting the amount under **TOP UP** and then add to basket.



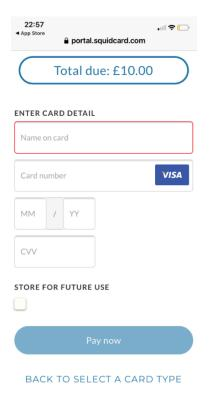
• You can view what is in your basket by clicking on view basket.



• Click the checkout button. This will take you to the following screen



• Select your method of payment, and then enter your card details.



• If you want the card to be saved for future purchases click on Store for Future Use

If you have any problems please email <u>accounts@slougheton.com</u> and please provide you child's full name.